

ASTM INTERNATIONAL Helping our world work better

WebEx Centers Training

www.astm.org



Why WebEx?

- Interactive format, with options like editing, registration, video streaming, etc.
- ASTM determined that WebEx was the best fit for our members
- Excellent customer support from WebEx
- Application download for presenters and attendees

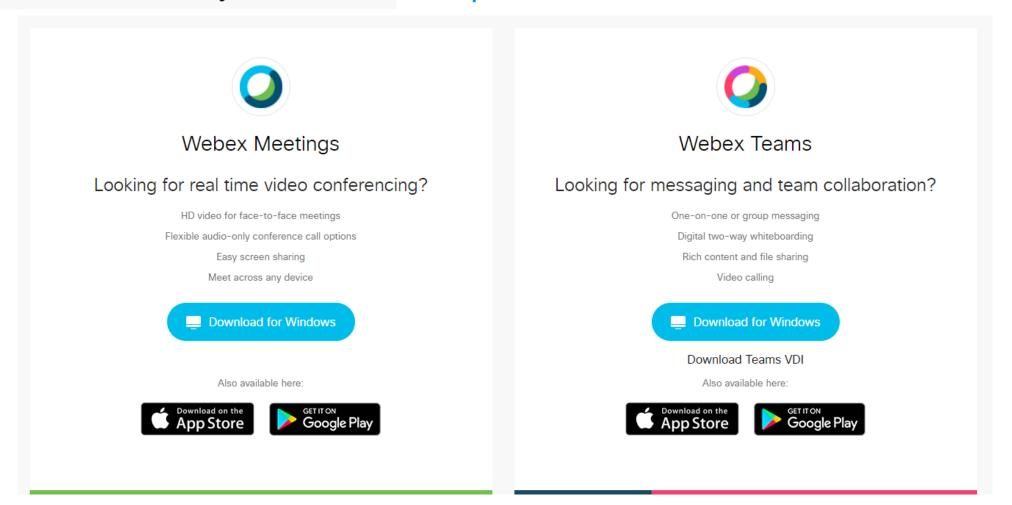


How to Download WebEx



Get the Webex you need.

https://www.webex.com/downloads.html






WebEx Types

The 3 WebEx Centers offered:

- 1. WebEx Meeting
- 2. WebEx Training
- 3. WebEx Event





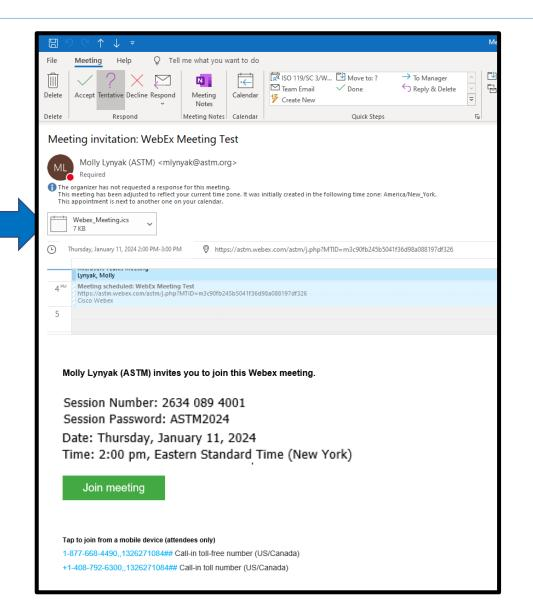


- Most used Center
- Easy collaboration between participants
- Features include:
 - Easily pass screen share ability amongst participants
 - Chat box
 - Hand raise feature
 - Polling
 - Notes feature
 - Breakout Sessions
 - Co-host option
 - Registration (optional)



WebEx Meeting Calendar Invitations





This meeting will be sharing a presentation, please note if you call in by phor Please log into the computer portion of the Webex, if you are able.

Click Here to Join Webex meeting

Meeting number (access code): 790 750 136 Meeting password: ASTM2024

Join by phone

Tap to call in from a mobile device (attendees only)

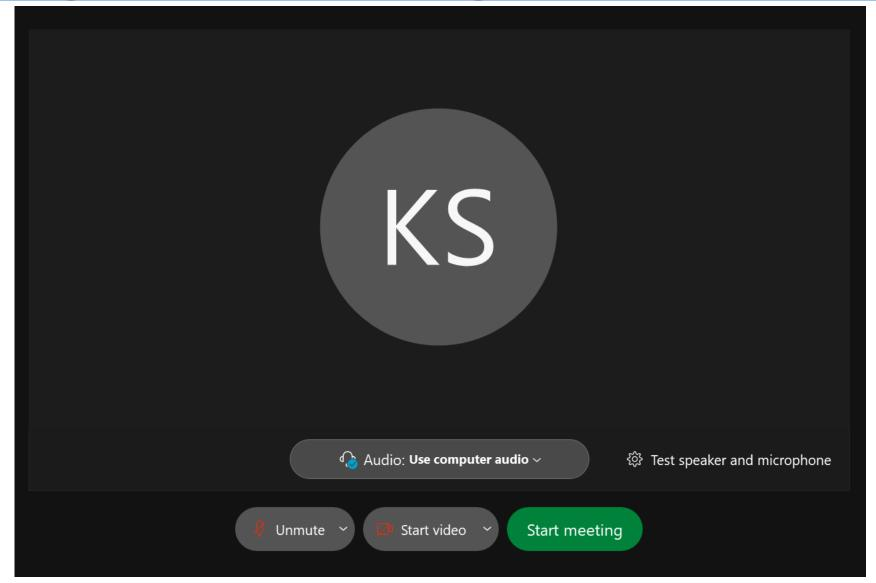
1-408-792-6300 Call-in toll number (US/Canada)

1-877-668-4490 Call-in toll-free number (US/Canada)

Global call-in numbers | Toll-free calling restrictions

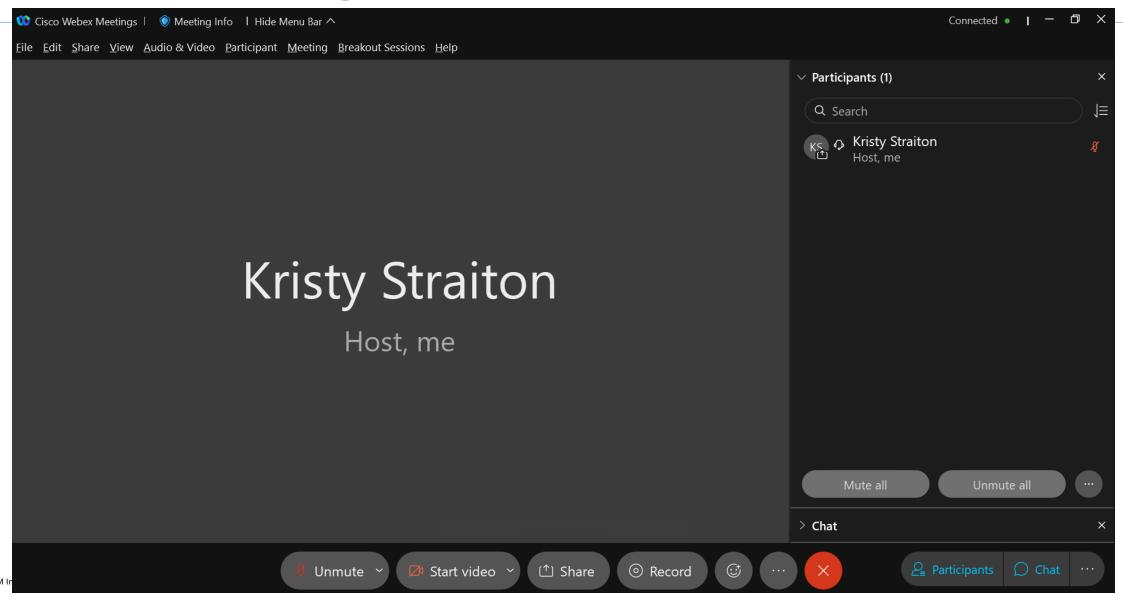


Joining a WebEx Meeting



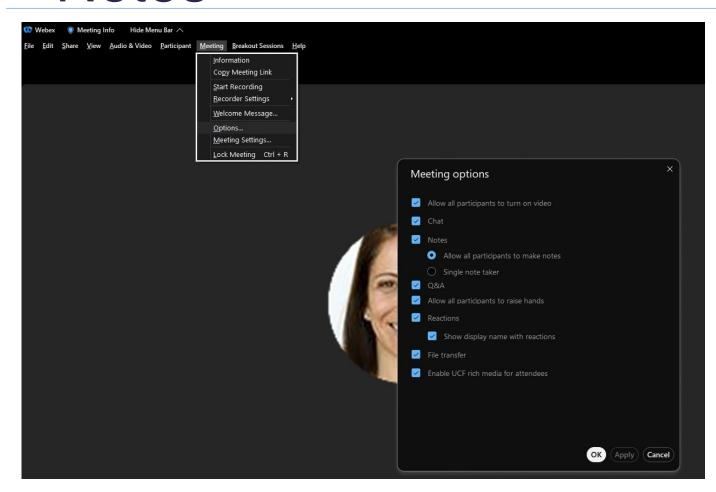
WebEx Meeting Center Controls

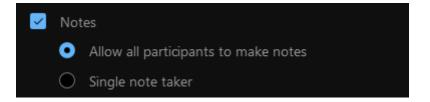




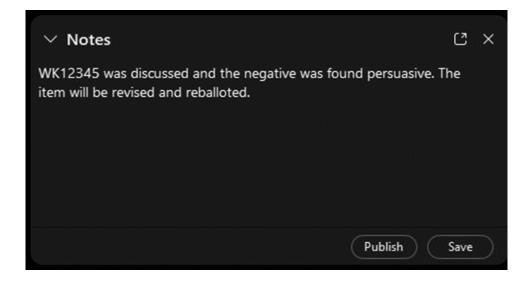


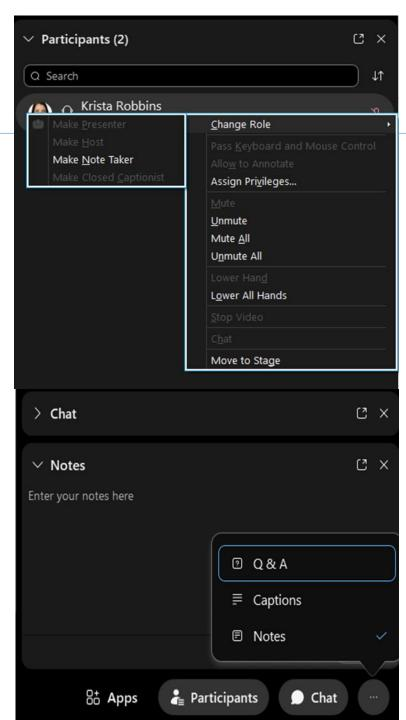
Notes





Notes

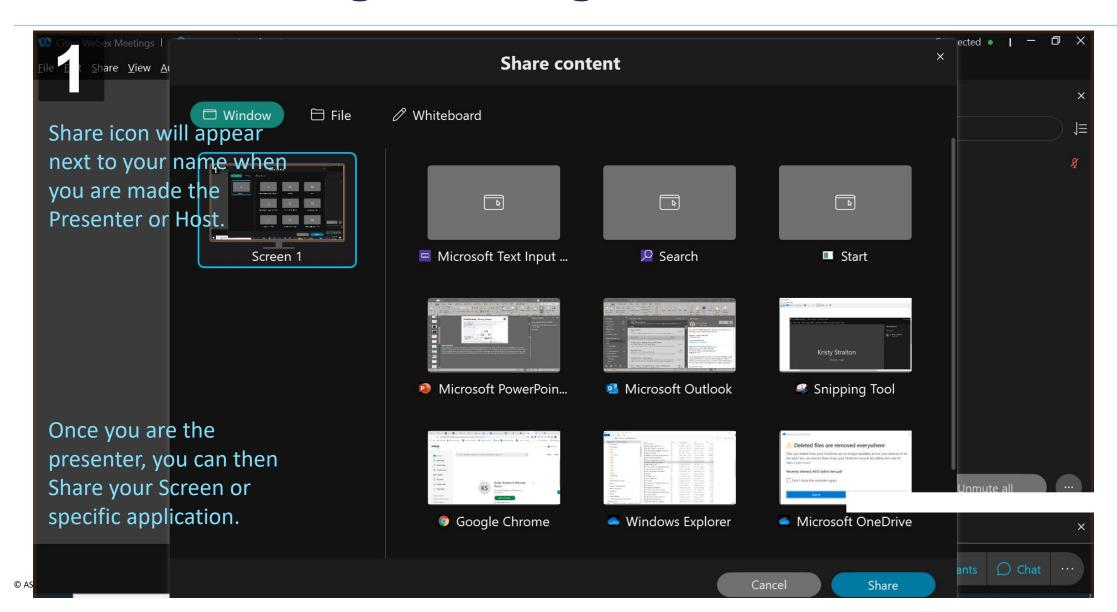






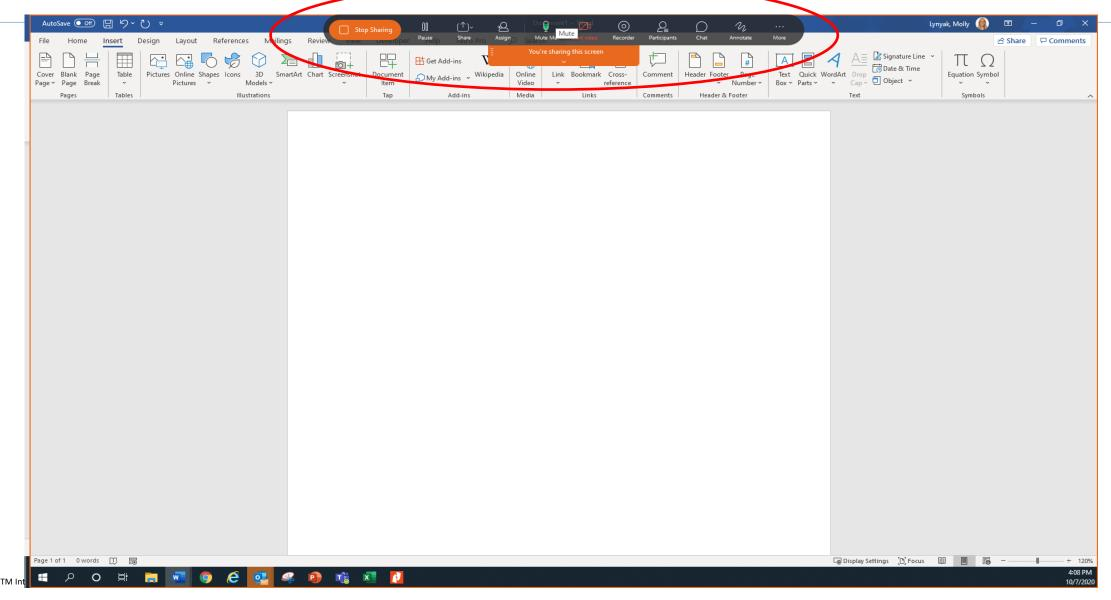
WebEx Meeting - Sharing Content





WebEx Meeting - Sharing Content (cont'd)







WebEx Training

- More built in control
 - Host retains the ability to assign roles
- Features include:
 - Breakout sessions
 - Chat option
 - Feedback tools
 - Formal polling features
 - Registration (optional)
 - Hand raise option (numbers in order)

ASTM International Virtual Meeting: WebEx Training



ASTM International <messenger@webex.com>

To Robbins, Krista

i This sender messenger@webex.com is from outside your organization.

Hello Krista Robbins,

Your registration for the following ASTM Virtual Meeting is accepted:

Topic: WebEx Training Host: Krista Robbins

Date: Thursday, January 11, 2024

Time: 2:00 pm, Eastern Standard Time (New York)

Registration ID: 916449 Session number: 2633 094 4204

To add this session to your calendar program (for example Microsoft Outlook), click this link: https://astm.webex.com/astm/k2/j.php?MTID=ta70cc8505d2d2ff4f49b34d88f0f4d35

To join the training session

- 1. Go to https://astm.webex.com/astm/k2/j.php?MTID=te8f9ec7d4eeb18d4a36fc5ef35d72515
- 2. Enter your name and email address on the right side of the page (or registration ID).
- 3. Click "Join Now". You may be prompted to accept an Active-X download.
- 4. Once in the meeting, follow the on-screen instructions to join the teleconference portion. You may enter your phone number to have dial an extension to reach your phone).

Note: You can view more information about the session at https://astm.webex.com/astm/k2/j.php?MTID=te8f9ec7d4eeb18d4a36fc5ef3

o join the session by phone only

To receive a call back, provide your phone number when you join the training session, or call the number below and enter the access coll-in toll-free number (US/Canada):1-877-668-4490

Call-in toll number (US/Canada):1-408-792-6300

Global call-in numbers: https://astm.webex.com/astm/globalcallin.php?MTID=td3cda3a17eb28b8c8f4789c855d0da45

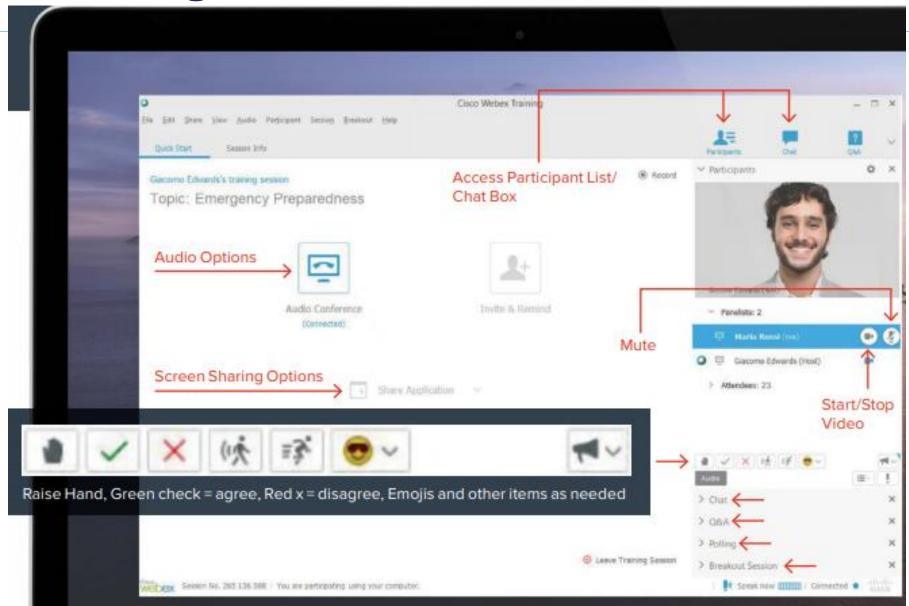
Show toll-free dialing restrictions: https://cisco.com/go/toll-free-dialing-restrictions

Access code: 2633 094 4204

© ASTM International

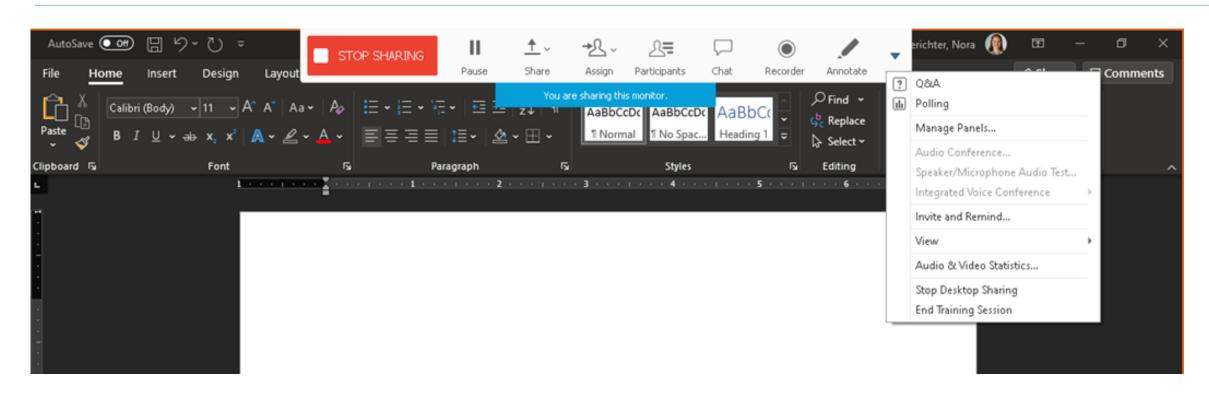
WebEx Training Center Controls





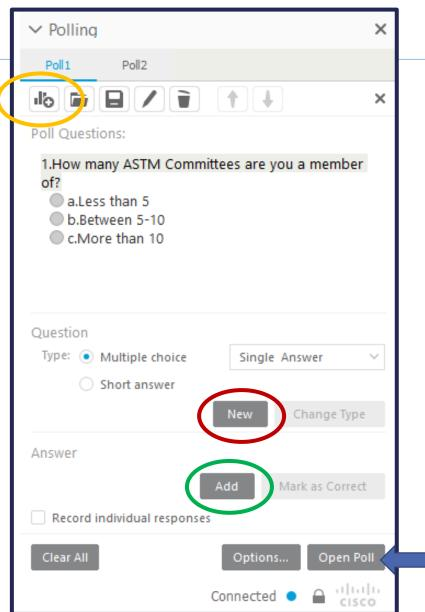
WebEx Training - Sharing Content



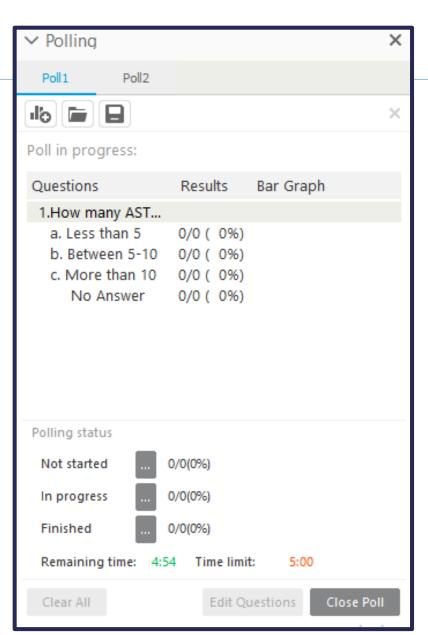


WebEx Training - Polling





Opened Poll



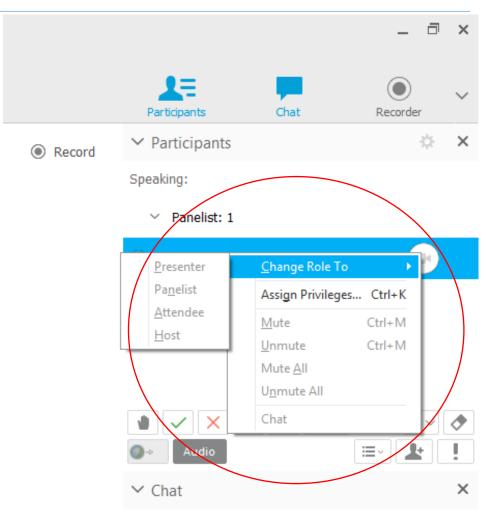
B

Creating





- Who can pass the ball?
- How is the Host/Presenter able to assign participants a new role?
- REMEMBER: Don't leave a training without reassigning a host!





WebEx Event

 Used for large-scale events such as workshops, conferences, or seminars

 Typically events with multiple panelists and gatherings where collaboration between attendees/presenters is not required

 Consult with your staff manager to determine if this type of WebEx Center is appropriate for your needs



Scheduling Conference Calls or Virtual Meeting







How to Request a Call or WebEx

- Two ways to request a virtual meeting:
 - Contact your staff manager
 - Request through the ASTM MyCommittees Page





Webex Meetings

Bringing you face-to-face.

MyCommittees Page Meeting Request



MyASTM / Membership / MyCommittees

MyAccount

Membership

MyCommittees

Manage Committees

Change Of Employment

Committee Profile

Invite a Colleague

Membership Info

Recent Activity

Orders

Compass

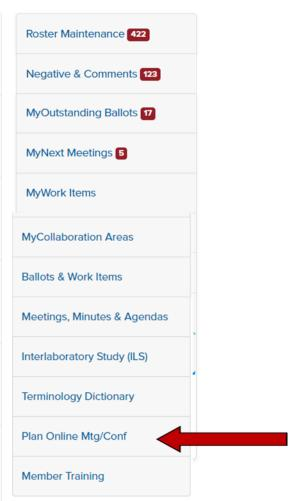
Tracker

Account#: 1802687 Krista Robbins krobbins@astm.org ASTM International

MyCommittees

Committee C01 on Cement Ballots Rosters Meetings & Minutes & Committee Standards Symposia Agendas Documents Tracking Committee C07 on Lime and Limestone Ballots Rosters Meetings & Minutes & Committee Standards Symposia Agendas **Documents** Tracking Committee C12 on Mortars and Grouts for Unit Masonry Ballots Rosters Meetings & Minutes & Committee Standards Symposia Agendas **Documents** Tracking Committee C15 on Manufactured Masonry Units Ballots Rosters Meetings & Minutes & Standards Committee Symposia Agendas **Documents** Tracking Committee D05 on Coal and Coke Ballots Rosters Meetings & Minutes & Committee Standards Symposia Agendas **Documents** Tracking Committee D07 on Wood **Ballots** Rosters Meetings & Minutes & Committee Standards Symposia Agendas Tracking Documents

MyTools





Request a Virtual Meeting or Conference Call

Meeting Information > Date & Time > Presenter & Invitees	
Requests to ASTM for a conference call or virtual meeting requires at least 48 hours notice. If you wish to sch	nedule a meeting
sooner, you must contact your staff manager directly. You will have an opportunity to invite members and non-r	members to a
meeting. For non-member invites, please have the email addresses and company names ready. You may also att	ach materials to
circulate with the invitation (or you may send them later).	
Collaborative Meeting Information	
-	
Retrieve information from previous meeting This meeting is associated with a Work Ite	m
,	
Choose Meeting	
Choose Work Item	
* Enter the Topic of the session	
Enter the subject line of the invitation	
	10
★ What type of meeting would you like to schedule?	
○ Virtual Meeting (screen sharing) ○ Conference Call only	
Triad needing (sereer stating)	
* Main Committee sponsoring the session	
Please select a committee	Φ
★ Subcommittee sponsoring the session	
Please select a Subcommittee	•
Select "Main Committee Meeting Only" if there is no Sponsoring Subcommittee	
Clear Form Continue	



Schedule A Virtual Meeting or Conference Call

Meeting date:
Month V Day V Year V
Meeting time:
Hours one, USA Estimated Duration:
Hour(s) \checkmark 00 \checkmark Click Here to view information on time zones
<u>Click Here</u> to view options for recurring sessions
CONTINUE



MyASTM / Virtual Meetings

Virtual Meetings

Meeting Organizer

As the organizer, you will be the "host" of the session and must be present. Click Here to find out more about hosting.

- Request ASTM Staff help with hosting the session. (Virtual Meetings Only)
- ☐ I would like training on hosting (Staff will contact you)

Select Session Invitees

Select your invitees from a roster, and/or by adding contact information for those who are not members of ASTM in the non-member contact fields below. You may use one or the other, or both, to establish your invitee list.


Select members from the roster



Select non-members 24 © ASTM International



Select non-members



Add A New Non Member Contact

First Name		
LookMoore		
Last Name		
Organization		
Feedl		
Email		
ADD NONMEMBER		
ADD NONWEMBER		

Click Here to attach materials to the invitation your attendees will recieve.

Submit Meeting Scheduling Request





Before your meeting

- Select appropriate type of WebEx Center for your meeting (Meeting, Training, or Event)
- Schedule test session
- Ensure you have the WebEx link to join the specific virtual meeting
- Log onto your WebEx meeting 5 minutes early
- If you are the host, print your meeting attendance sheet and update rosters
- Confirm who will take attendance and minutes
- Review the agenda





During your meeting

- If you are the host or presenter, have documents ready to share
- Mute your line when not speaking to avoid unwanted noise
- Turn on/off video as desired
- Use chat feature to encourage questions or comments
- Contact WebEx@astm.org with any technical difficulties



Additional Resources

- ASTM WebEx User Manuals
 - https://www.astm.org/media/wysiwyg/Webex_Meeting_Center
 Guide.pdf
- ASTM Regulations
 - https://www.astm.org/media/pdf/regs_Regulations.pdf
- ASTM Form and Style Manual
 - https://www.astm.org/media/pdf/bluebook_FormStyle.pdf
- ASTM Officer's Handbook
 - https://www.astm.org/media/pdf/Handbook_5-11-20.pdf



ASTM Virtual Classroom



Home / Products & Services / Training Courses

Standards & Publications

Book of Standards

Digital Library

Training Courses

Classroom for Members

Enterprise Solutions

Catalogs

Tracker Services

Certification

Market Intelligence

Laboratory Services

Shipping and Handling

Reading Room

Classroom for Members

ASTM International recognizes that understanding the consensus process is crucial for members who wish to participate in the development of technical standards. Below you will find a variety of materials that were developed to assist members. In addition, ASTM also offers trainings via the WebEx tool and encourages members to take advantage of whatever trainings/materials they need to effectively participate in their committee work. For specific questions related to your committee please contact your staff manager. For questions about the online trainings please contact Krista Robbins.

Member Training Materials

2023 Officers Training Workshop

Virtual Members Trainings

- New Member Orientation & Training
- · Balloting & Handling Negatives Votes
- WebEx Training
- Roster Maintenance
- · Process of Developing & Revising a Standard
- Task Group Chair & Technical Contact Responsibilities
- · Subcommittee Chair's Duties and Responsibilities
- · Interlaboratory Studies Program
- · Planning Symposia & Workshops
- Collaboration Area Training

Additional Information

· Introduction to ASTM Standards More



ASTM INTERNATIONAL Helping our world work better

Thank you!

www.astm.org

Questions?